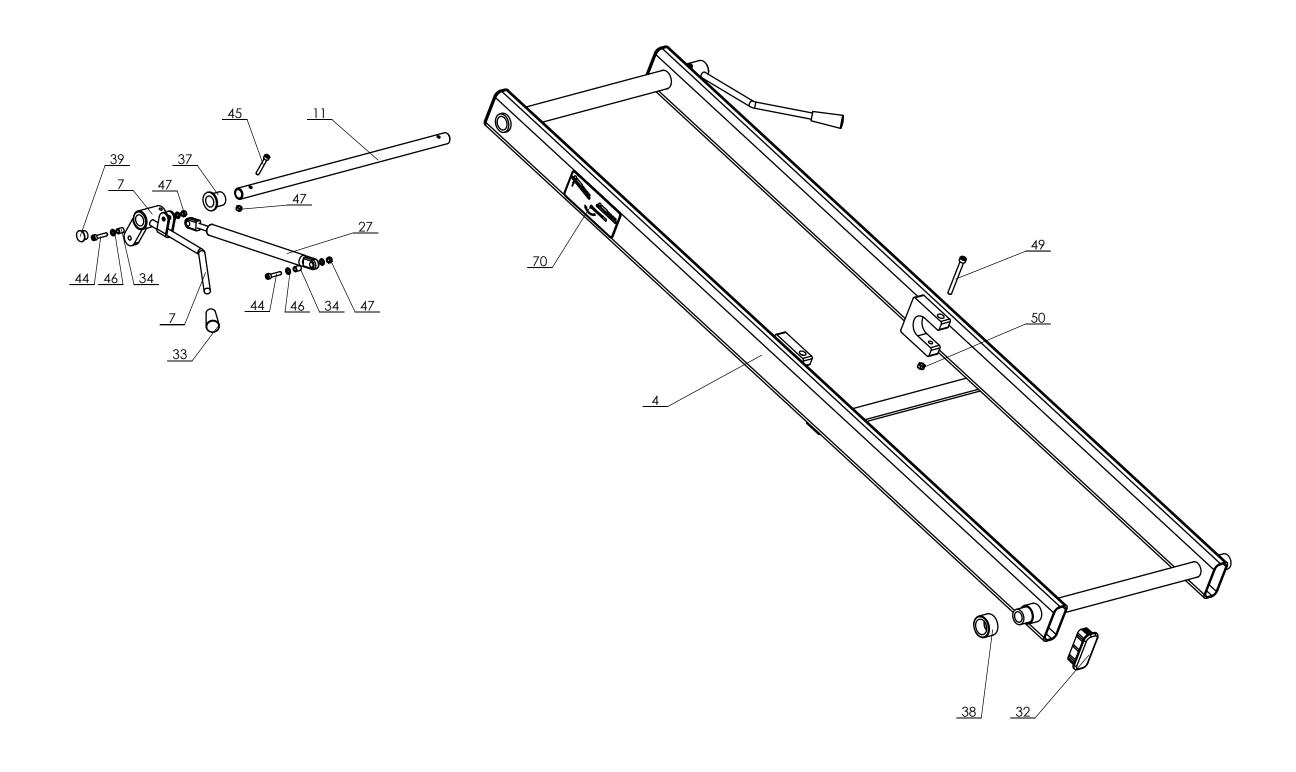


Drawn by:	RH	D	ate:	11-03-2020	
Revised:	5 /KA	D	ate:	13-03-2023	
Revised:	6 /KA	D	ate:	25-09-2023	
Copyright r	eserved w	by		of measure- nt: mm	Lopital Ne

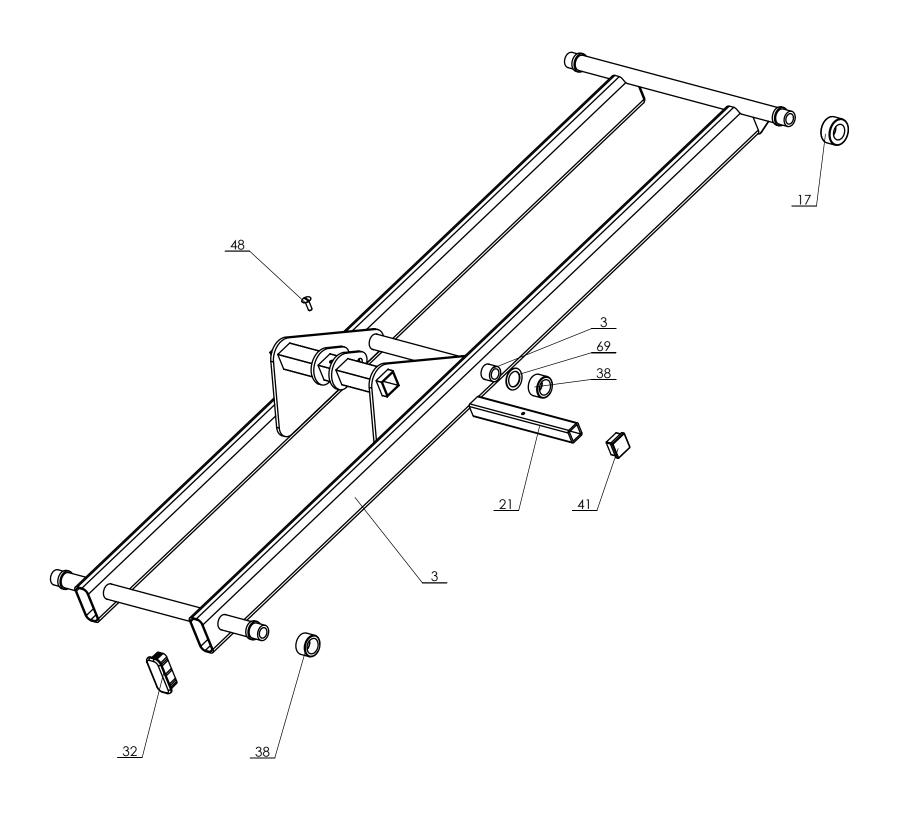
Lopital Nederland by

Type nr: 2050-EV.6

Chassis



Drawn by: RH Date: 11-03-2020	0 1 (1 • 1		
Revised: 5 /KA Date: 13-03-2023	Subframe	DUTSIDE		
Revised: 6 /KA Date: 25-09-2023				
Copyright reserved by Unit of measure- law ment: mm	Lopital Nederland by	Type nr: 2050-EV.6		

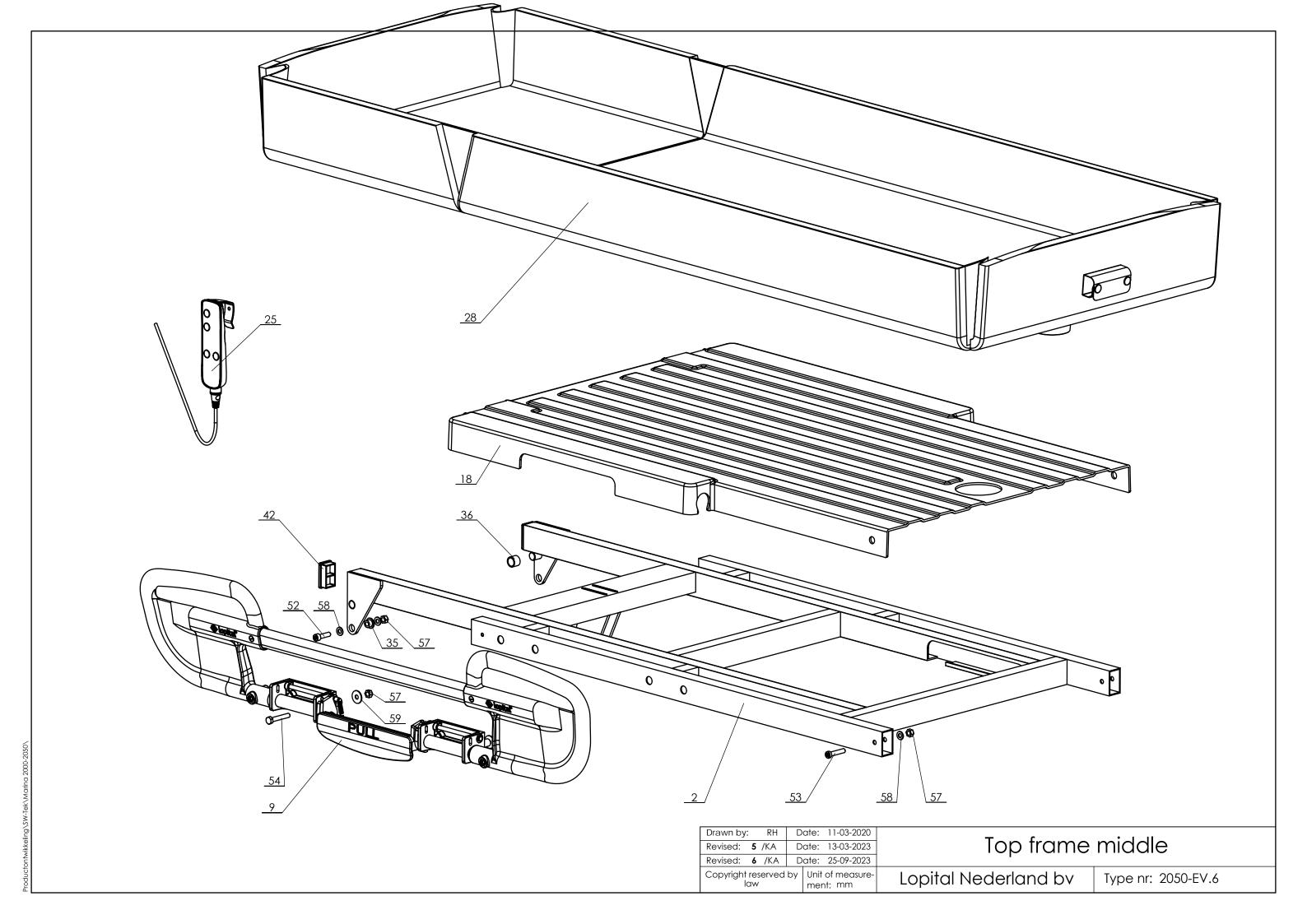


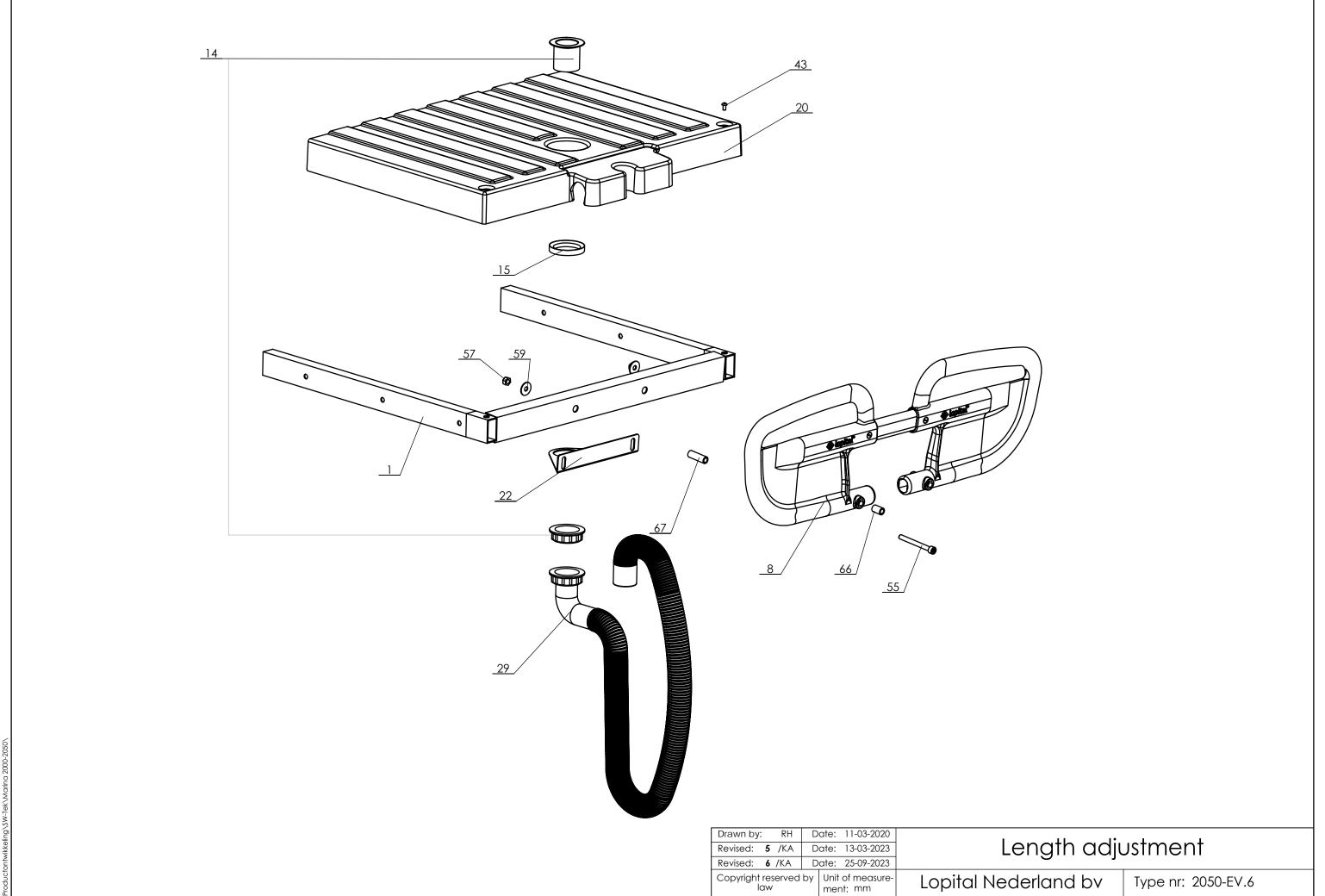
Drawn by:	RH	D	ate:	11-03-2020	
Revised: 5	/KA	D	ate:	13-03-2023	
Revised: 6	/KA	D	ate:	25-09-2023	
Copyright res		by	Unit mer	of measure- nt: mm	

Subframe inside

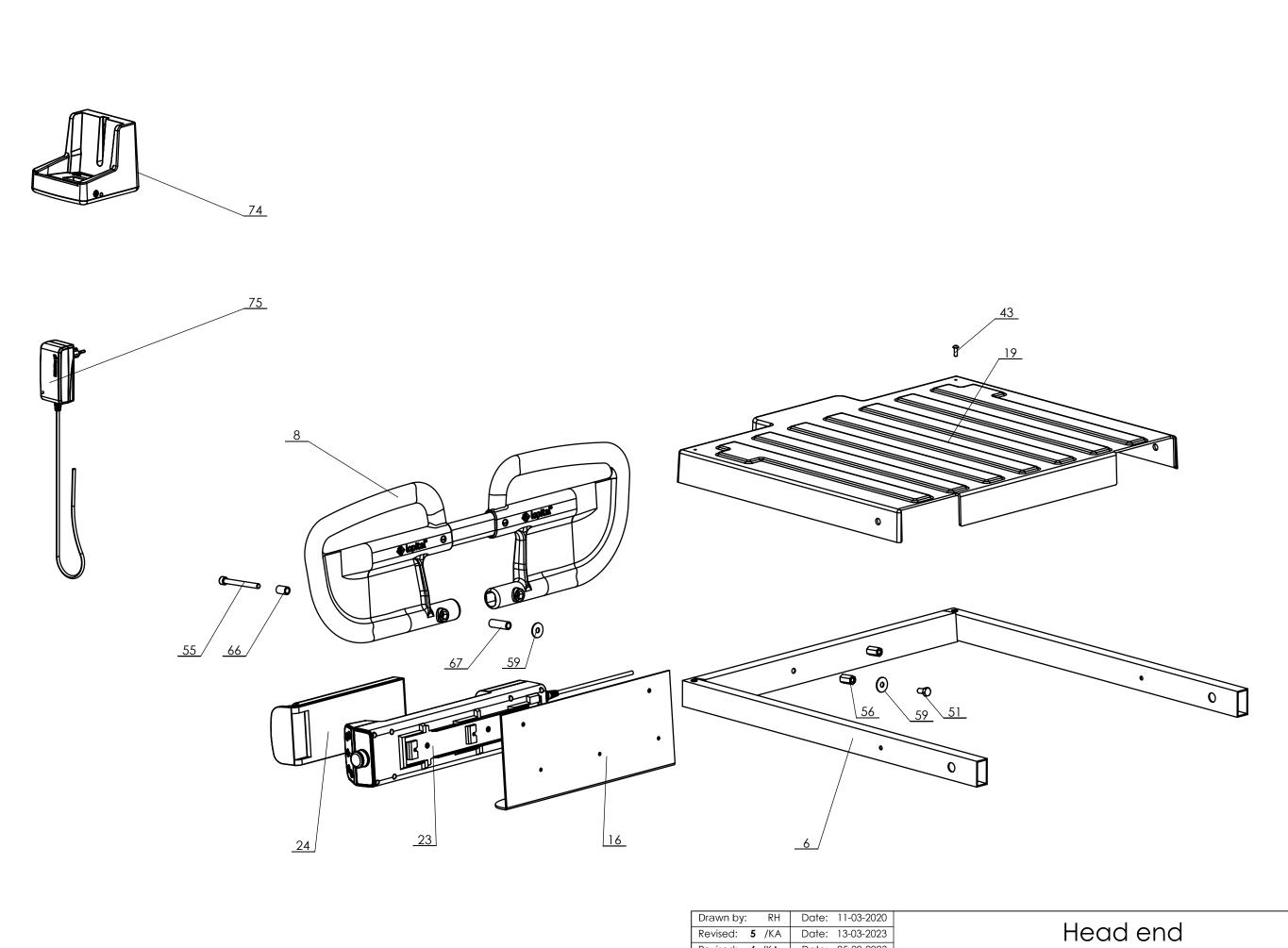
Lopital Nederland bv

Type nr: 2050-EV.6





Type nr: 2050-EV.6



	Revised: 5 /KA	Date: 13-03-2023						
	Revised: 6 /KA	Date: 25-09-2023						
Copyright reserved by law		Unit of measure- ment: mm	Lopital Nederland bv	Type nr: 2050-EV.6				

			Marina basic electric 61002050			
Part no.	Art.no.	QTY.	Name	Material	Drawing nr.	
1	70200006	1	Length adjustment	Alu gec.	2000-16.3	
2	70200004	1	Topframe	Alu gec.	2000-14.4	
3	70200003	1	Subframe inner	Alu gec.	2000-13.6	
4	70200002	1	Subframe outher	Alu gec.	2000-12.4	
5	70200001	1	Chassis	Alu gec.	2000-11.5	
6	70200032	1	Frame headend	Alu gec.	2000-60	
7	Set with no. 4	1	Tilt lever Set	St. gec.	2000-19.2	
8	67902025	2	Push handle		2000-DB	
9	67902020	2	Side rail		2000-ZH	
10	70550009	1	Hinge bush	Messing	5500-14	
11	Set with no. 4	1	Tube trendelenburg	RVS	2000-33.1	
12	70200025	4	Tube cap chassis	PE	2000-31.1	
13		4	Tube cap chassis basic	PE	2000-70	
14	70200015	1	Mattress drain	PP	2000-37	
15	70200016	1	Clamping ring	POM	2000-38	
16	70205001	1	Battery plate	Alu gec.	2050-11	
17	70200012	2	Sliding Bearing	POM	2000-43	
18	70200030	1	Cover cap set	ABS.	2000-46.1	
19	70200030	1	Cover cap set	ABS.	2000-47.1	
20	70200030	1	Cover cap set	ABS.	2000-48	
21	70200017	1	Square tube	RVS	2000-49.1	
22	70200055	1	Plate hose	RVS	2000-56	
23	70205002	1	Control Box	Timotion	3D_TC12 (2.9A)	
24	70205003	1	Batterypack	Timotion	Accu	
25	70205004	1	Handset	Timotion	3D_TMH3	
26	70205006	1	Actuator TA23	Timotion	TA23	
27	70200033	1	Gas spring	St / RVS	150mm 200N BSP	
28		1	Mattress	Werff	2000-Matras	
29	67902000	1	Hose (complete)	PVC	Afvoerslang 90 graden	
30	70200031	4	Wheel basic		70200031 Wiel 2000	
31		4	Expander wheel		Expander rond 22	
32	70200040	6	Tube cap 70x30	BKV130	2000-53	
33	70200035	2	Cover gasspring handle	Kunststof	Knop 10mm	
34		2	Flanged Slide bearing 5,2x8x10	PA	05.2x8x10	
35		2	Flanged slide bearing 8x14x10	PA	08x14x10	
36		2	Slide bearing16x20x15 Flanged	PA	16x20x15	
37		2	Slide bearing 18x22x25	PA	18x22x25	
38		6	Slidebearing 25x35x20	PA	25x35x20	
39		2	Tube cap Ø18	PE grey	Insteekdop rond 18 grijs	
40		2	Tube cap Ø30	PE (gray)	Insteekdop rond 30 grijs	
41		2	Tube cap 30x30	PE grey	Insteekdop30x30	
42		2	Tube cap 50x30	PE grey	Insteekdop 50x30	
38 39 40 41 42 Drawn by: Revised: 5 Revised: 6 Copyright re	RH Date: /KA Date:	11-03-202 13-03-202 25-09-202	Parts overview			
Copyright re		it of meas ent: mm	Lopital Nederland bv	Type nr:	2050-EV.6	

			Marina basic electric 61002050		
Part no.	Art.no.	QTY.	Name	Material	Drawing nr.
43		4	Hexagon socket button head screw M5x10	A2	M5x10 ISO7380
44		2	Cylinder head screw M5x25	A2	M5x25 DIN912
45		2	Cylinder headscrew M5x35	A2	M5x35 DIN912
46		4	Washer M5	A2	M5 DIN 125
47		4	Locknut M5	A2	M5 DIN985
48		1	Slotted mushroom head screw M6x20	A2	M6x20 Laagbolkopschroet
49		6	Cylinder head screw M6x65	A2	M6x65 DIN912
50		6	Locknut M6	A2	M6 DIN985
51		2	Hexagonal head screw M8x15	A2	M8x15 DIN933
52		2	Cylinder head screw M8x30	A4	M8x30 DIN912
53		2	Cylinder low head screw M8x40	A2	M8x40 DIN7984 lage kop BZK
54		8	Hexagonal head screw M8x50	A2	M8x50 DIN933
55		4	Cylinder head screw M8x80	A2	M8x80 A4 DIN912
56		2	Hex bolt	A2	M8 x 30 zeskant
57		14	Locknut M8	A2	M8 DIN985
58		6	Washer M8	A2	M8 DIN 125
59		14	Washer M8 Ø25	A2	Carrosseriering M8
60		1	Cylinder head screw M10x60	St. 12.9 Dacr.	M10x60 12.9 DIN912 Dacromet
61		1	Locknut M10	A2	M10 DIN985
62		2	Washer M10	A2	M10 DIN 125
63		2	Washer M12	A2	M12 DIN 125
64		2	Sluitring	PA Type 6	M12 DIN125 PA
65		1	Lock nut M12	A2	M12 DIN985
66		4	Connecting nut M10x20	A2	Verbindingsmoer M10x20 rond
67	70200038	4	Connecting nut M10x40	A2	Verbindingsmoer M10x40 rond
68		1	Cylinder head screw M12x140	A2	M12x140 DIN912
69		2	Shimring	A2	shimring Ø25x1
70	70200046	2	Sticker Anti Trendelenburg		Sticker Anti Trendelenburg
71		2	Sticker Marina	PP Film	Sticker - Marina basic -buis
72		2	Sticker Lopital - marina	PP Film	2000-61
73		2	Serialnumber sticker		Serienummersticker recht elek
74		2	Safety Sign IFU sticker		Safety sign IFU
75	70205007	1	Chargestation		TBC2_charging cradle
76	70205008	1	Charger		3D_TB2_EU

Drawn by: RH	Date: 09-06-2020
Revised: 5 /KA	Date: 13-03-2023
Revised: 6 /KA	Date: 25-09-2023
Copyright reserved law	by Unit of measure- ment: mm

Productontwikkeling\SW-Tek\Marina 2000-2050\

Parts overview

Lopital Nederland by Type nr: 2050-EV.6

Matress length 186cm / 206cm / 226cm					
Part nr.	Art.nr.	QTY	Name	Material	Drawing nr.
1	6720 0005	1	Matress L=186 cm		
2	6720 0015	1	Matress L=206 cm		
3	6720 0030	1	Matress L=226 cm		2000-52



g\SW.					
ctontwikkeling	Drawn by:	RH	Date: 09-0		09-06-2020
Ĭķ	Revised: 5	/KA	D	ate:	13-03-2023
cto	Revised: 6	/KA	Date: 25-09-202		
Produc	Copyright res		of measure nt: mm		

ment: mm

Parts overview

Lopital Nederland bv Type nr: 2050-EV.6